Stabilizer Bar Link Page 1 of 1

Stabilizer Bar Link (60.10.02)

Removal

WARNING: Do not work on or under a vehicle supported only by a jack. Always support the vehicle on safety stands.

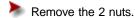
Raise and support the vehicle.

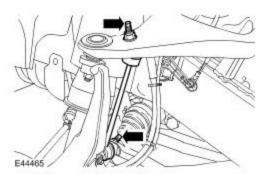
2. Remove the wheel and tire.



CAUTION: Use a wrench on the hexagon provided to prevent the ball joint rotating.

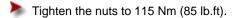
Remove the stabilizer bar link.





Installation

1. Install the stabilizer bar link.



2. Install the wheel and tire.